

# STUDENT SATISFACTORY SURVEY A.Y 2023-24

## National Assessment and Accreditation Council (NAAC) Student Satisfaction Survey Key Indicator - 2.7.1 Under Criterion II of Teaching – Learning and Evaluation

### **Guidelines for Students:**

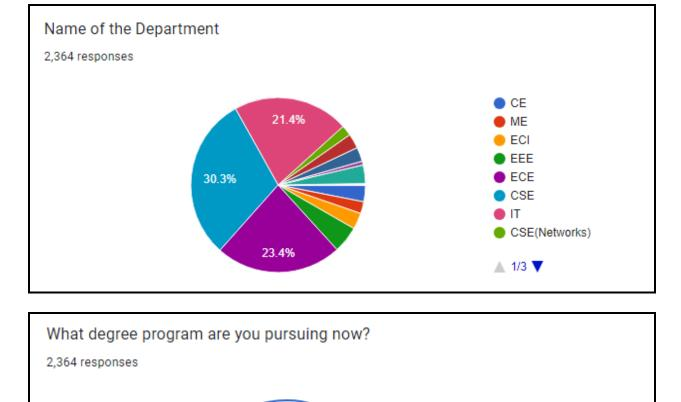
NAAC (National Assessment and accreditation council) is conducting a Student Satisfaction Survey regarding Teaching – Learning and Evaluation, which will help to upgrade the quality in higher education. A student will have to respond to all the questions given in the following Format with her/his sincere effort and thought. Her/his identity will not be revealed.

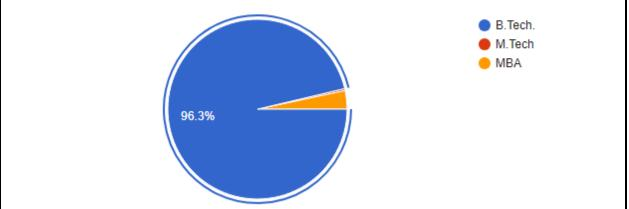
#### Instructions to fill the questionnaire:

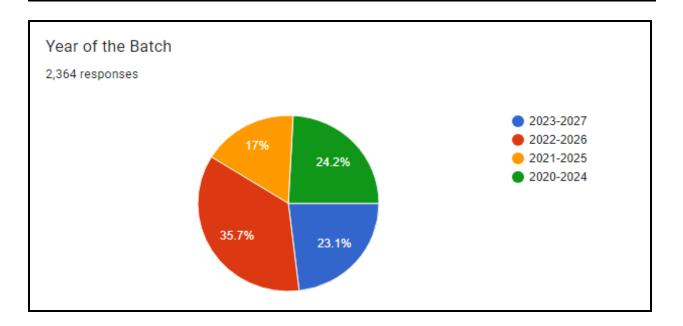
- All questions should be compulsorily attempted.
- Each question has five responses, choose the most appropriate one.
- The response to the qualitative question no. 21 is student's opportunity to give suggestions or improvements; she/he can also mention weaknesses of the institute here. (Kindly restrict your response to teaching learning process only)

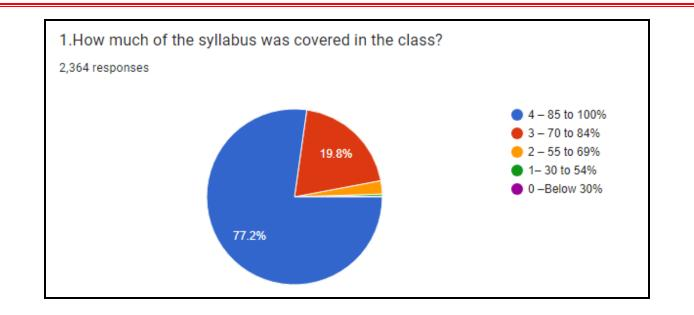
# **Criterion II – Teaching–Learning and Evaluation Student Satisfaction Survey on Teaching Learning Process**

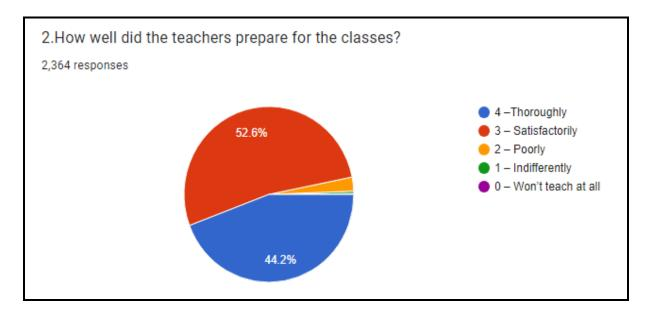
Following are questions for online student satisfaction survey regarding teaching Learning process

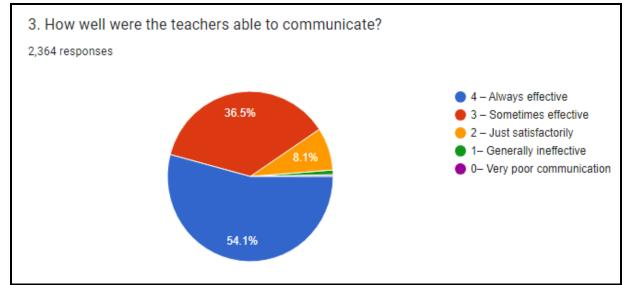


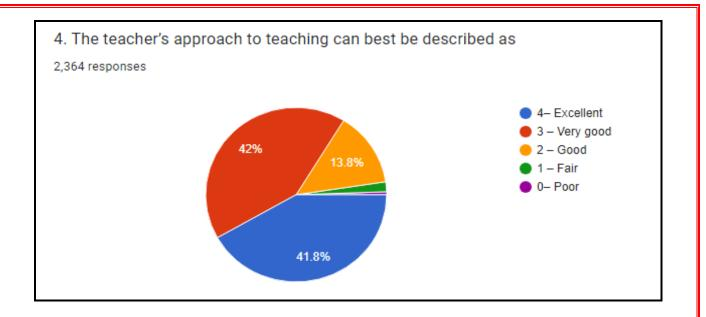




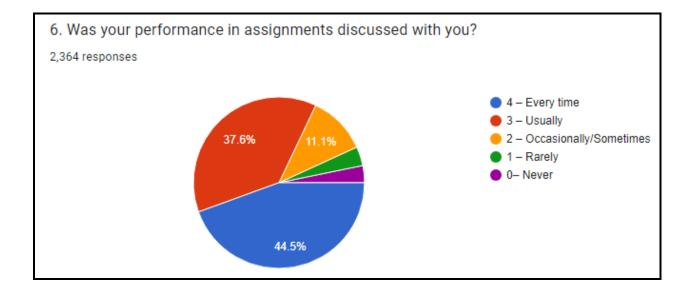


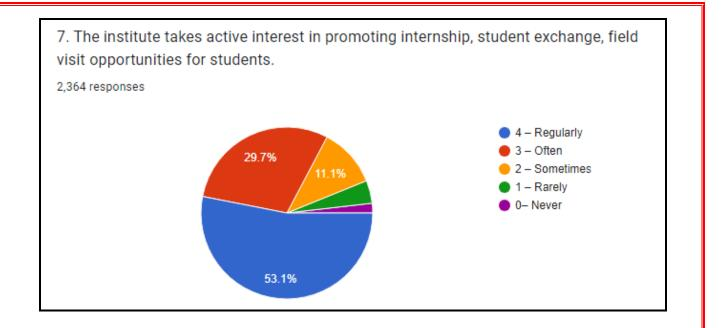


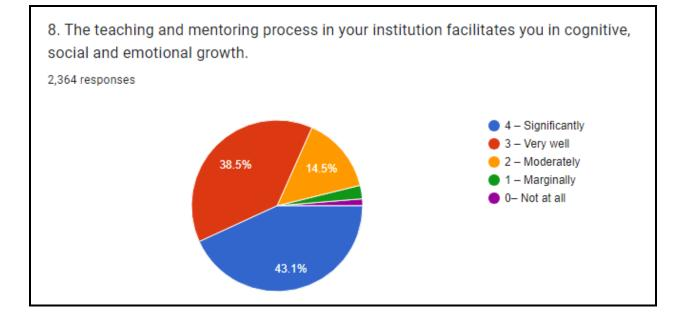


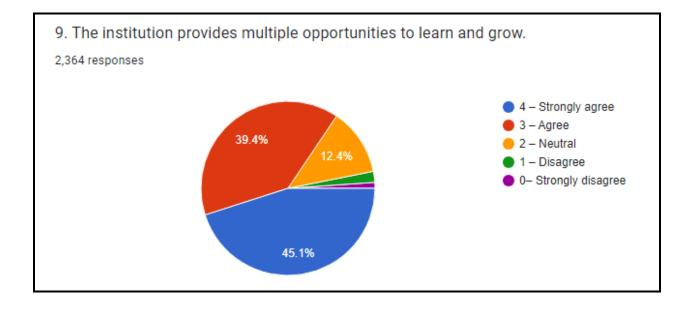


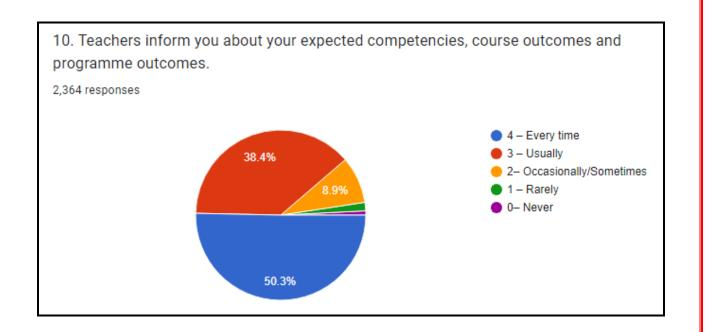
5. Fairness of the internal evaluation process by the teachers.
2,364 responses
4 - Always fair
3 - Usually fair
2 - Sometimes unfair
1 - Usually unfair
0 - Unfair

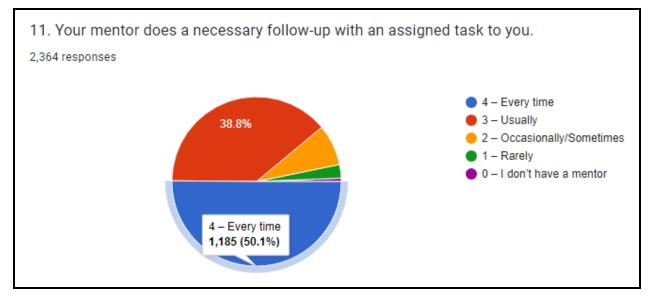


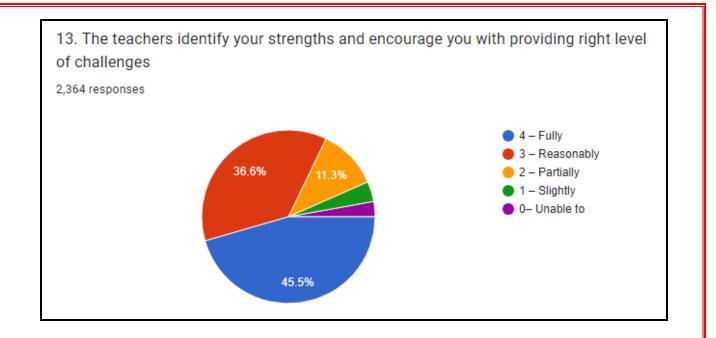


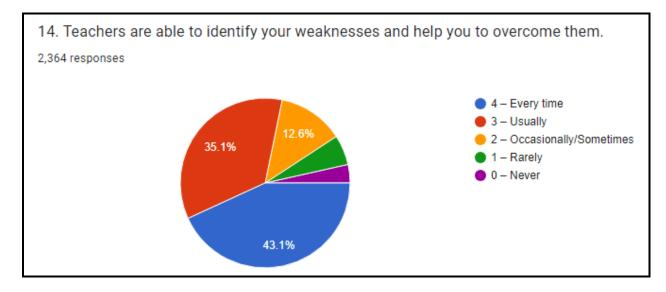




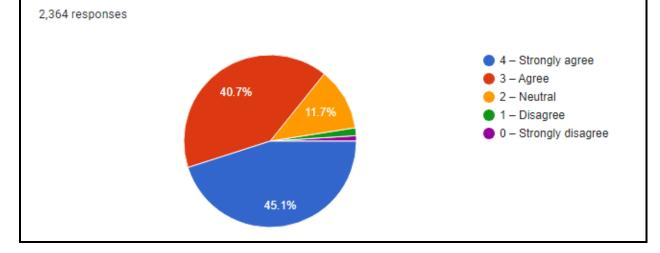


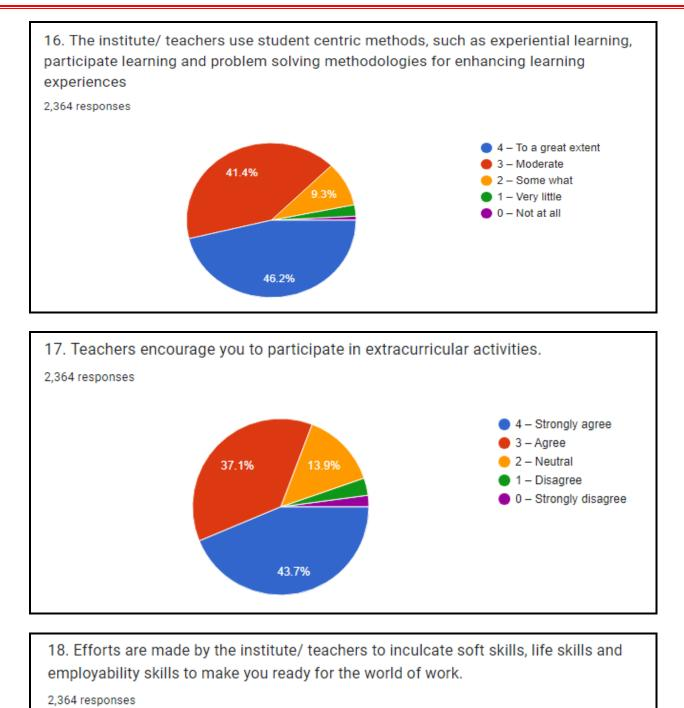


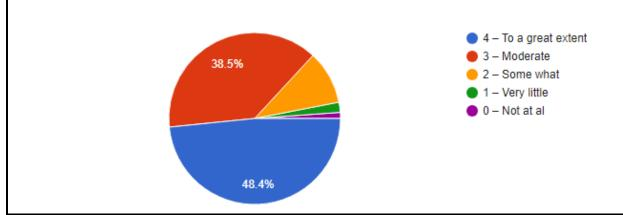


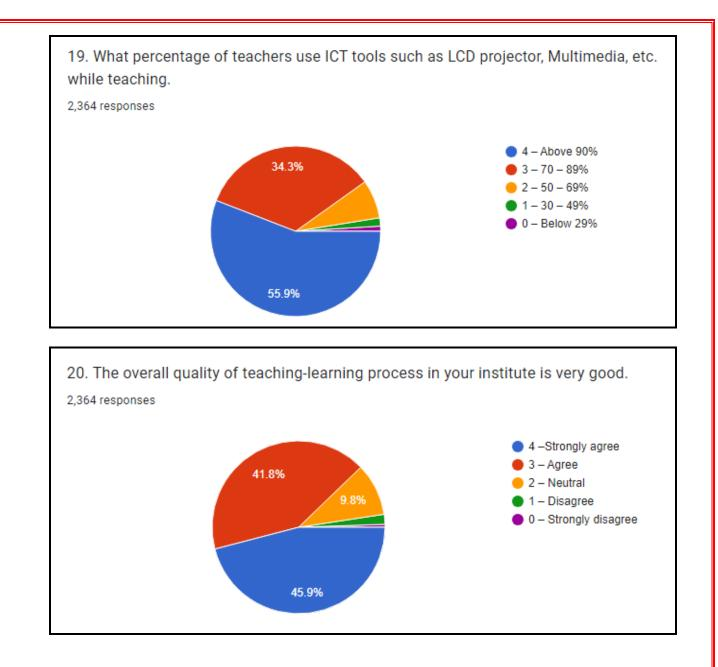


15. The institution makes effort to engage students in the monitoring, review and continuous quality improvement of the teaching learning process.









#### **Course wise response count:**

S.No.	Name of the Course	No. of responses received
1.	B.Tech	2279
2.	M.Tech	6
3.	MBA	79

#### **Batch Wise response count:**

S.No.	Batch	No. of responses received
1.	2023-2027	546
2.	2022-2026	845
3.	2021-2025	402
4.	2020-2024	571

## Department wise responses Count:

S.No.	Name of the Department	No. of responses received
1.	Civil Engineering (CE)	73
2.	Mechanical Engineering (ME)	52
3.	Electrical and Electronics Engg.(EEE)	117
4.	CSN	46
5.	CSE(AIML)	64
6.	CSE(IoT)	62
7.	CSE(DS)	17
8.	MBA	79
9.	ECI	71
10.	CSE	717
11.	ECE	552
12.	IT	508
13.	M.Tech (Structural Engg & Construction)	-
14.	M.Tech (CESP)	4
15.	M.Tech (ES&VL)	2
16.	M.Tech (PE)	-
17.	M.Tech (SE)	-
18.	M.Tech (DE)	-
19.	M.Tech (DS)	-

-

**Sd/-Prof.C.Venkatesh,** Coordinator, IQAC KITSW

SSS\_AY 2023-24\_IQAC\_KITSW

Page **10** of **10**